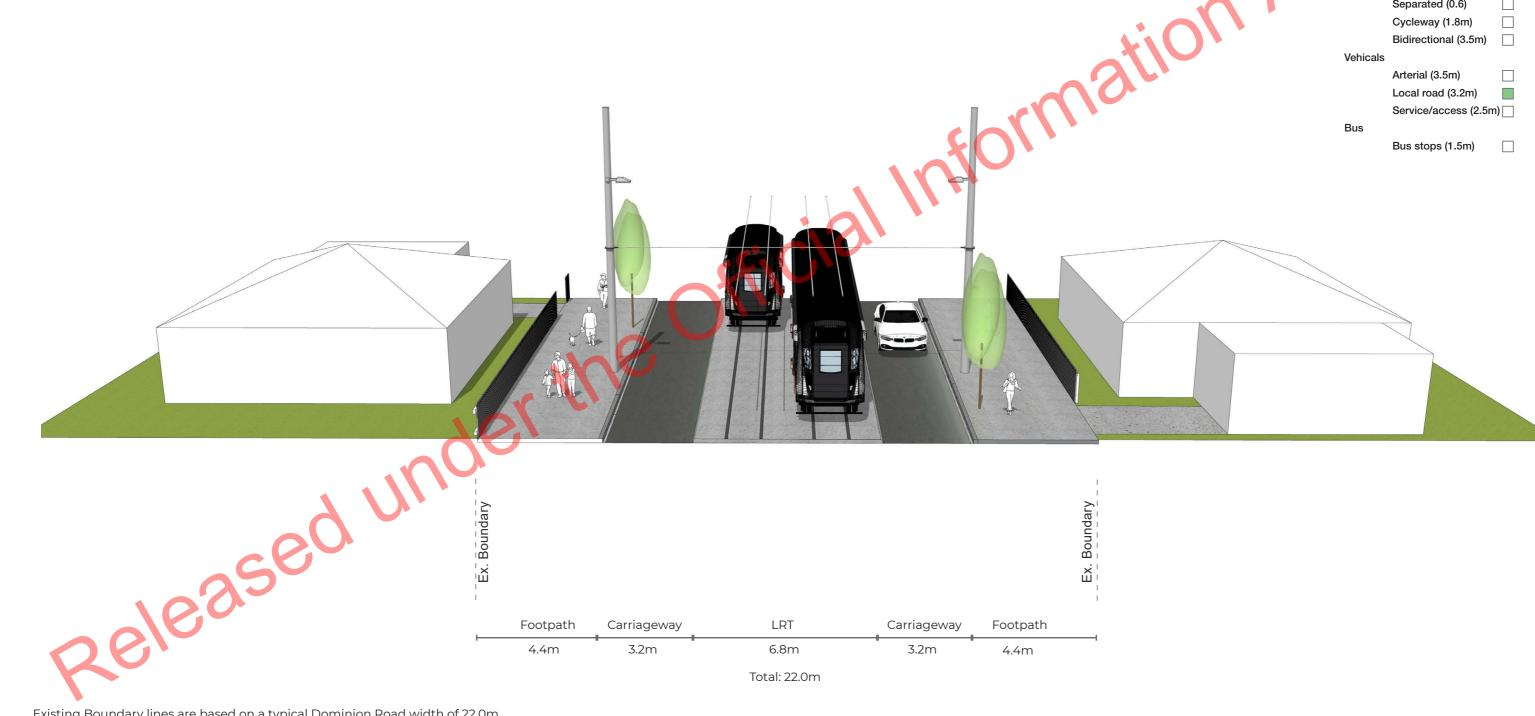
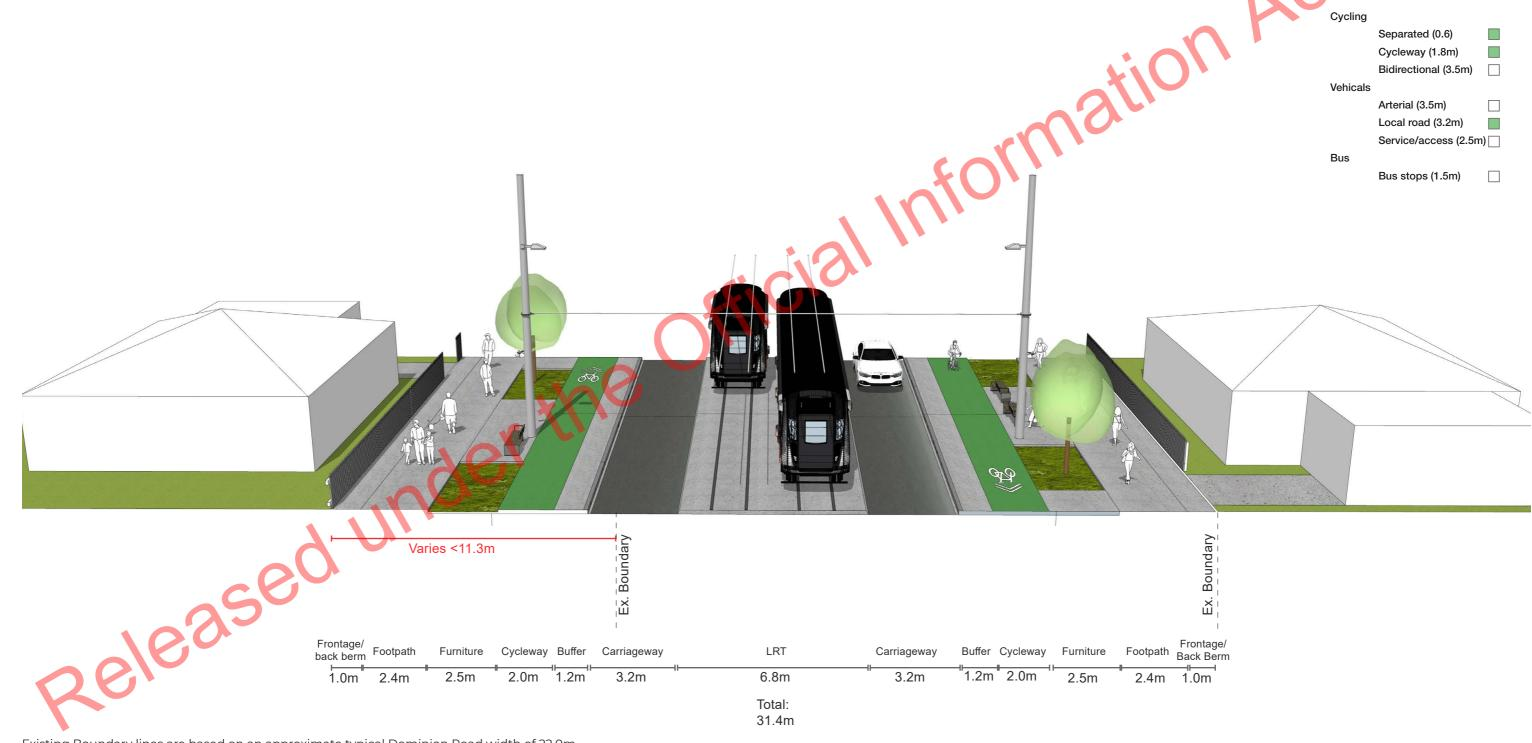
Typical Section: Isthmus Mid Block_ Light Rail Minimal Landtake Dominion



Existing Boundary lines are based on a typical Dominion Road width of 22.0m Width Varies Between 19.8m - 24.5m

	Footpath	IS	
		Universal Access	
		Local (2.0m)	
		Urban (min 3.0m)	
	Trees (1.		
	Planting (min 1.0)		
•	WSUD (min 1.5m)		
	Street Furniture (min 1.0m)		
	Street poles (0.6m)		
NU			
	Cycling		
\sim		Separated (0.6)	
		Cycleway (1.8m)	
		Bidirectional (3.5m)	
	Vehicals		
		Arterial (3.5m)	
		Local road (3.2m)	
		Service/access (2.5m	ı) 🗌
	Bus		
		Bus stops (1.5m)	

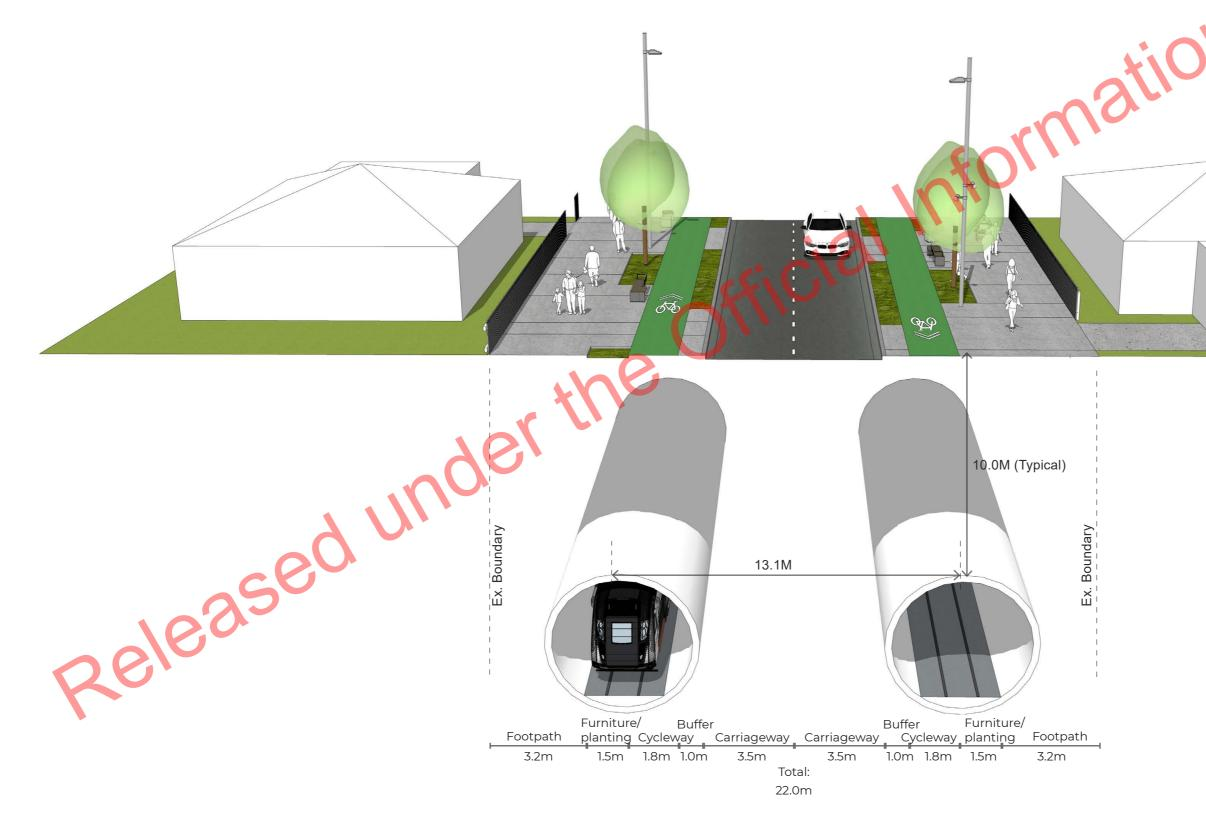
Typical Section: Isthmus Mid Block_ Light Rail TDM Standards_ Dominion Road



Existing Boundary lines are based on an approximate typical Dominion Road width of 22.0m.

	Footpath	IS	
		Universal Access	
		Local (2.0m)	
		Urban (min 3.0m)	
	Trees (1.	Dm)	
	Planting (min 1.0)		
<u> ۸</u>	WSUD (min 1.5m)		
	Street Furniture (min 1.0m)		
	Street po	oles (0.6m)	
NU			
	Cycling		
\sim		Separated (0.6)	
		Cycleway (1.8m)	
		Bidirectional (3.5m)	
	Vehicals		
		Arterial (3.5m)	
		Local road (3.2m)	
		Service/access (2.5m)
	Bus		
		Bus stops (1.5m)	

Typical Section: Isthmus Mid Block_ Metro Minimal Landtake_ Dominion Road



	Footpaths Universal Access Local (2.0m) Urban (min 3.0m) Trees (1.0m) Planting (min 1.0) WSUD (min 1.5m) Street Furniture (min 1.0m) Street poles (0.6m)		
n Act	Cycling Vehicals Bus	Separated (0.6) Cycleway (1.8m) Bidirectional (3.5m) Arterial (3.5m) Local road (3.2m) Service/access (2.5m) Bus stops (1.5m)))